

### **STUDENT FEEDBACK ON CURRICULUM 2019-2020**

- 1. Name: -
- 2. Faculty/ Students: -
- 3. Year/ Batch: -
- 4. Course BDS/ MBBS: -

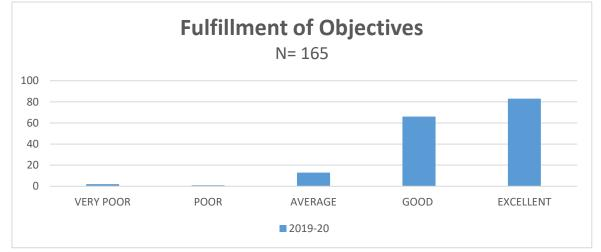
# Rating Scale 1-5 ( 5 being Highest)

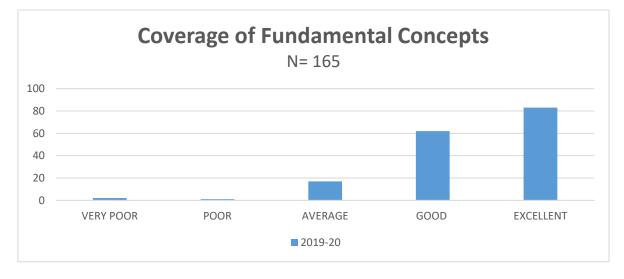
1.	Fulfillment of Objectives			
2.	Coverage of Fundamental Concepts			
З.	Depth of Coverage of Syllabus			
4.	Relevance with Practical/ Lab Work			
5.	Applicability in Life Situations			
6.	Overall Rating of the Curriculum			
7.	Availability of text and reference books in libraray			
8	Institutional Motivation For Co- curricular Activities			
9	Ambience Of Classroom While Studying			

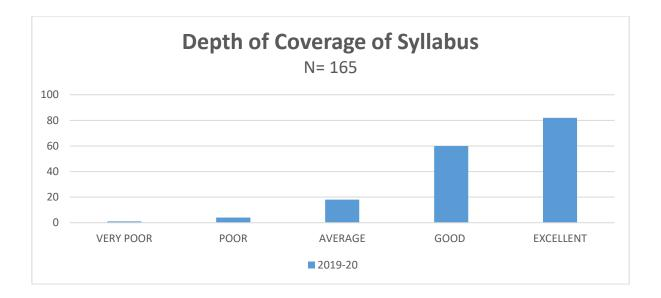
Tick where Applicable

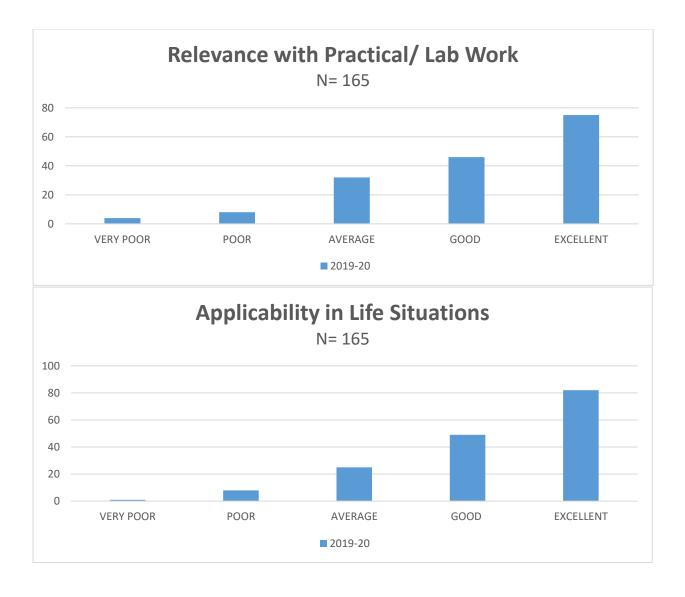


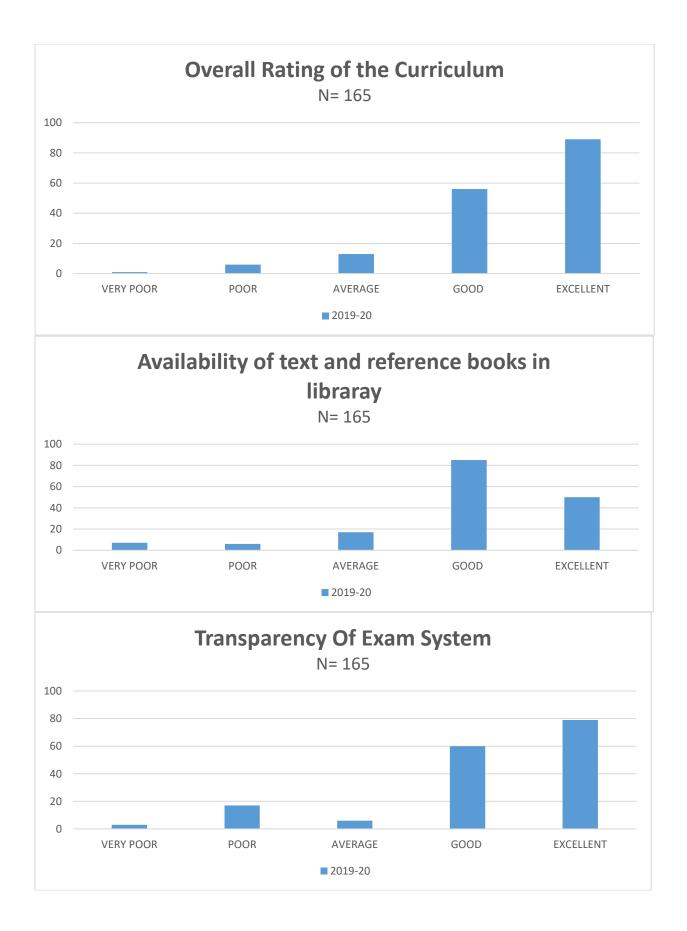
### ANALYSIS STUDENTS FEEDBACK RESPONSES- 2019-20 (1 - Poor, 2- Fair, 3 - Good, 4 - Very Good, 5 - Excellent)

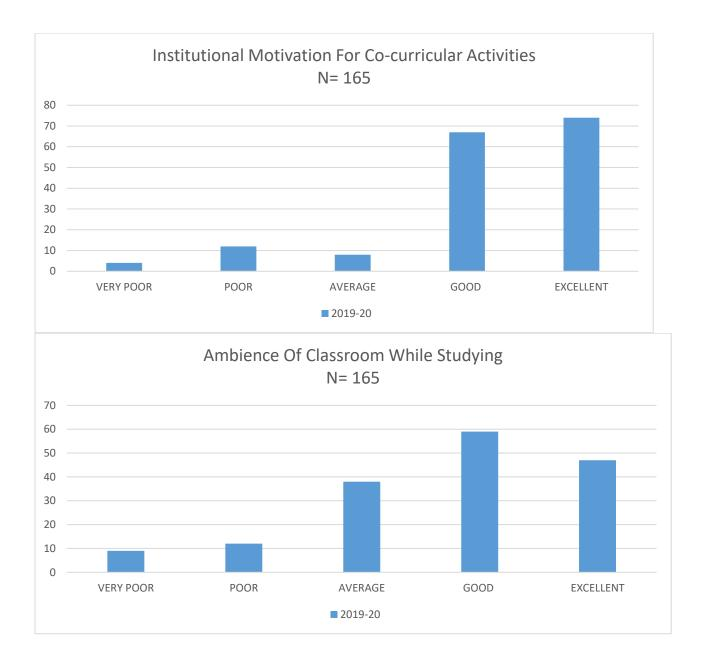














### **TEACHER FEEDBACK ON CURRICULUM 2019-2020**

- 1. Name: -
- 2. Faculty/ Students: -
- 3. Year/ Batch: -
- 4. Course BDS/ MBBS: -

### Rating Scale 1-5 ( 5 being Highest)

1.	Fulfillment of Objectives			
2.	Coverage of Fundamental Concepts			
3.	Depth of Coverage of Syllabus			
4.	Relevance with Practical/ Lab Work			
5.	Applicability in Life Situations			
6.	Overall Rating of the Curriculum			
7.	Availability of text and reference books in library			
8	Institutional Motivation for Co-curricular Activities			
9	Ambience of Classroom While Studying			

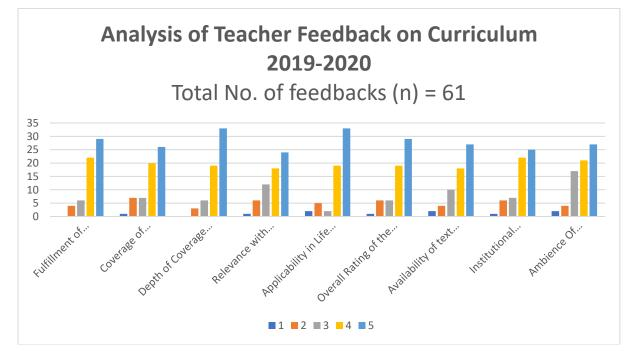
Tick where Applicable



#### Analysis of Teacher Feedback on Curriculum 2019- 2020

0	10tar No. or recubacks (ii) = 01									
	Criteria	1	2	3	4	5				
1	Fulfillment of	0	4	6	22	29				
1.	Objectives	(0%)	(6.5%)	(9.8%)	(36.06%)	(47.54%				
2	Coverage of	1	7	7	20	26				
2.	<b>Fundamental Concepts</b>	(1.63%)	(11.47%)	(11.47%)	(32.78%)	(42.62%)				
2	Depth of Coverage of	0	3	6	19	33				
3.	Syllabus	(0%)	(4.91%)	(9.83%)	(31.14%)	(54.09%)				
4	Relevance with	1	6	12	18	24				
4.	Practical/ Lab Work	(1.63%)	(9.83%)	(19.67%)	(29.50%)	(39.34%)				
~	Applicability in Life	2	5	2	19	33				
5.	Situations	(3.27%)	(8.19%)	(3.27%)	(31.14%)	(42.62%)				
6	<b>Overall Rating of the</b>	1	6	6	19	29				
6.	Curriculum	(1.63%)	(9.83%)	(9.83%)	(31.14%)	(47.54%)				
	Availability of text and	2	4	10	18	27				
7.	reference books in	(3.27%)	4 (6.55%)	(16.39%)	(29.50%)	(44.26%)				
	libraray	(3.27%)	(0.35%)	(10.39%)	(29.30%)	(44.20%)				
8.	Institutional Motivation	1	6	7	22	25				
	For Co-curricular	(1.63%)	(9.83%)	(11.47%)	(36.06%)	(40.98%)				
	Activities	(1.05%)	(9.03%)	(11.4770)	(30.00%)	(+0.20%)				
9.	Ambience Of Classroom	2	4	17	21	27				
Э.	While Studying	(3.27%)	(6.55%)	(27.86%)	(34.42%)	(44.26%)				

Total No. of feedbacks (n) = 61





### **ALUMNI FEEDBACK ON CURRICULUM 2019-2020**

- 1. Name: -
- 2. Alumni: -
- 3. Year/ Batch: -
- 4. Course BDS/ MBBS: -

## Rating Scale 1-5 ( 5 being Highest)

1.	Depth and Coverage of Course			
2.	Relevance to real life situation			
3.	Learning value pertaining to skills			
4.	Acquired adequate knowledge			
5.	Overall Rating			

✤ Tick where Applicable



### Analysis of Alumni Feedback on Curriculum 2019-2020

		1	2	3	4	5
1.	Depth and Coverage of Course	3 (4.76%)	5 (7.93%)	14 (22.22%)	13 (20.63%)	28 (44.44%)
2.	Relevance to real life situation	2 (3.17%)	6 (9.52%)	12 (19.04%)	14 (22.22%)	29 (46.03%)
З.	Learning value pertaining to skills	2 (3.17%)	3 (4.76%)	17 (26.98%)	15 (20.68%)	26 (41.26%)
4.	Acquired adequate knowledge	1 (1.58%)	3 (4.76%)	15 (23.80%)	20 (31.74%)	24 (38.09%)
5.	Overall Rating	2 (3.17%)	4 (6.34%)	12 (19.04%)	16 (25.39%)	29 (46.03%)

Total No. of feedbacks (n) = 63

